



Confirm benefits

Provide some information about yourself to confirm your eligibility.

Enter your information insurance card or pay		oears on your he	ealth
* Required			
First Name*			
Last Name*			
Email*			
Country*			~
ZIP code*			
Sex assigned at birth	*		
I received a Telad	doc code from	Year* YYYY my employer o	r
insurance compa			
	Next		

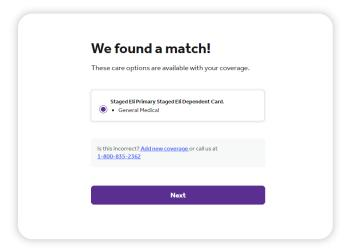
Note: You will need to use the exact name that is listed on your ID card.

Get started with Teladoc Health

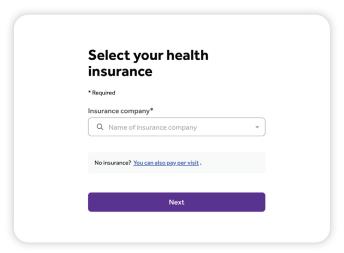
It's quick and easy to set up your account online. Simply visit *Teladoc.com/GuideStone*, click ""Sign in" and then "Create a new account". Then simply follow the instructions below.

2 Find your coverage

You may see one of these two screens, but both will effectively get you started.



Confirm the coverage that has been matched to you. You will then be asked for your member ID located on your ID card.

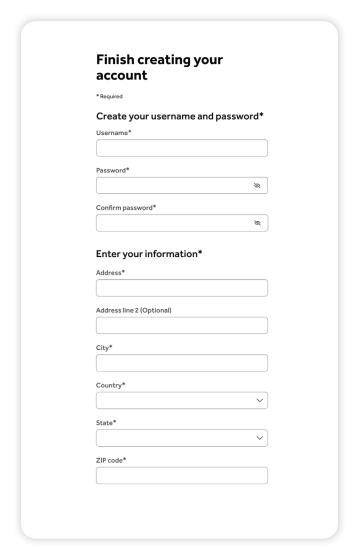


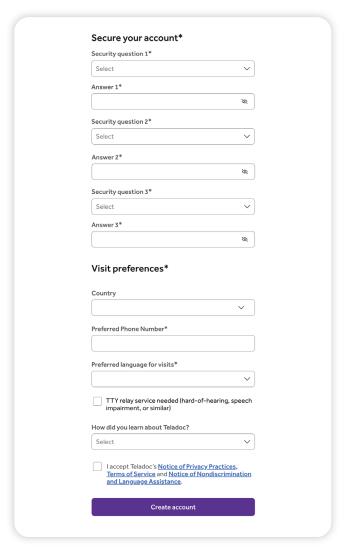
Pick your health plan from the drop-down menu and enter **Highmark Blue Cross Blue Shield.**





Enter your contact information, username, password and security questions.





Once your account is created, eligible dependents under 18 years of age can be added in your account settings under the primary member. Dependents older than 18 should follow the steps above to create their own account.

Set up your Teladoc Health account today

Visit Teladoc.com/GuideStone | Call 1-800-TELADOC (800-835-2362) | Download the app € | ♠

^{*}Teladoc Health is not available internationally.

[©] Teladoc Health, Inc. 2 Manhattanville Rd. Ste 203, Purchase, NY 10577. All rights reserved. The marks and logos of Teladoc Health and Teladoc Health wholly owned subsidiaries are trademarks of Teladoc Health, Inc. All programs and services are subject to applicable terms and conditions. Due to COVID-19, some employers have elected to waive member cost sharing. To obtain information about your cost sharing, please contact Highmark member service at the telephone number on the back of your ID Card.